

Half-year results 2005 Investors' Presentation

Zurich, 5 September 2005





1. Overview

- 2. Financial results
- 3. Outlook

Rolf Dörig

Bruno Pfister

Rolf Dörig

Results improving consistently



- Operating improvements led to net result of CHF 463 million (+29%)
- Growth and efficiency achievements encouraging

• Financial strength further improved

Results improving consistently



- Operating improvements led to net result of CHF 463 million (+29%)
 - Supported by positive tax effect
 - Affected by restructuring costs («La Suisse»)

Growth and efficiency achievements encouraging

- Organic premium growth of 6%
- Adjusted operating expenses continue to decline (-2%)

• Financial strength further improved

- Shareholders' equity up 19% to CHF 7.5 billion
- Duration gap closed

Solid bottom line performance

- Return on equity: 13.4%; Earnings per share: CHF 12.93 (+9%)
- Embedded value per share: CHF 248 (+6%)

Solid business performance



- Switzerland: Progress in profitability improvement
 - Operating result significantly improved (excl. restructuring costs)
 - Solution for «La Suisse» strengthens market position and provides further potential for efficiency gains

International: Growth opportunities seized

- Premium volume up 16% with contribution from all markets
- Distribution and product mix optimised

Investment management: Performance excellence maintained

- Total return of insurance portfolio at 8% (annualised)
- Continued low risk profile

Banca del Gottardo: Sound basis to increase Group contribution

- Outsourcing of IT and back-office improves bottom line as of 2008
- Transfer of excess capital to Swiss Life Holding of CHF 100 million before year end planned

Promising outlook



- Strategy refined
- Growth perspectives attractive
- Further efficiency gains

Net result of CHF 1 billion by 2008



1. Overview

Rolf Dörig

2. Financial results

3. Outlook

Rolf Dörig

Bruno Pfister

Organic premium growth of 6%

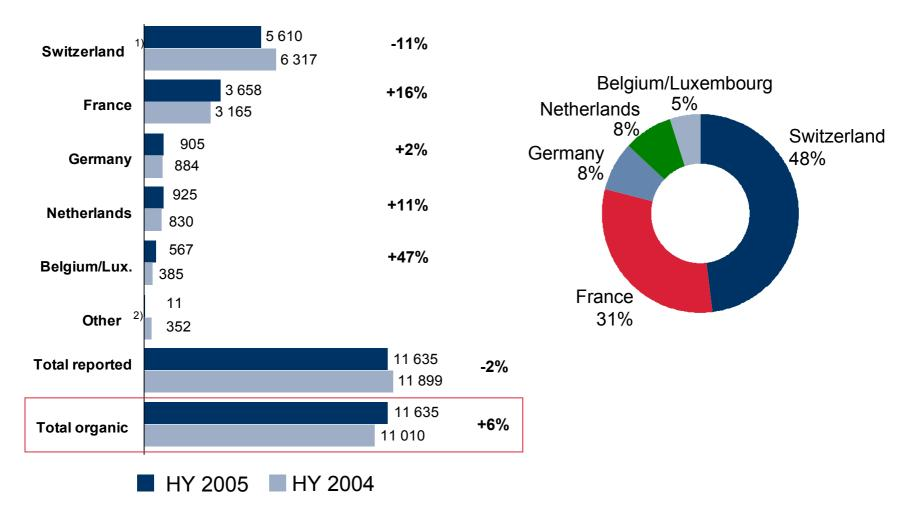


	HY 2005	HY 2004	Change
GWP & PHD	11 635	11 899	-2%
«La Suisse» 1)		-525	
United Kingdom		-340	
Currency effect		-24	
GWP & PHD (adjusted)	11 635	11 010	+6%

Strong growth in Europe



GWP & PHD; CHF million (IFRS basis)



1) Including half-year 2004 CHF 525 million one-off impact of BVG contingency fund at «La Suisse» 2) Including United Kingdom CHF 340 million for half-year 2004

Continued stringent cost management



	HY 2005	HY 2004	Change
Total operating expenses Commissions and DAC amortisation	1 528 -477	1 469 -391	4.0% 22.0%
Goodwill amortisation	477	-39	22.070
Currency effects Adjustment UK		-2 -26	
Restructuring cost «La Suisse»	-60		
Operating expenses (adjusted)	991	1 011	-2.0%

Net result from operations improved



	HY 2005	HY 2004
Net result from operations	541	595
Restructuring cost «La Suisse»	+ 60	
PH participation France ¹⁾	+ 31	
Result UK		-75
Goodwill amortisation		+39
Net result from operations (adjusted)	632	559
		+ 73

Segment results



	HY 2005	HY2004
Insurance	427	488
Insurance (adjusted)	518	431
Banking	80	76
Investment Management	22	34
Other	22	13
Eliminations	-10	-16
Net result from operations	541	595
Net result from operations (adjusted)	632	559

Insurance: Strong contribution from Switzerland



CHF million (IFRS basis)

	HY 2005	HY 2004
Switzerland	249 ¹⁾	264
France	51	37
Germany	20	43
Netherlands	65	80
Belgium/Luxembourg	50	6
Other ²⁾	-4	71
Eliminations	-4	-13
Net result from insurance operations	427	488
Net result from insurance operations (adjusted)	518	431

2) Comprises Italy and Liechtenstein in 2005; Italy and UK in 2004

Net result increased to CHF 463 million (+29%)



CHF million (IFRS basis)

	HY 2005	HY 2004
Premiums, policy fees and PH deposits (gross)	11 635	11 899
Financial result 1)	2 902	2 924
Net insurance benefits and claims	-8 529	-8 908
Policyholder participation	-870	-864
Operating expenses	-1 528	-1 469
Net result from operations	541	595
Borrowing costs	-95	-81
Taxes and results of associates	17	-156
Net result	463	358
Earnings per share (EPS in CHF) ²⁾	12.93	11.90
Return on equity (ROE)	13.4%	14.2%

1) Financial result for own risk

2) Diluted, based on 35 006 638 shares in 2005 and 28 902 958 shares in 2004

Balance sheet further strengthened



	30.6.2005	31.12.2004
Insurance reserves	135 123	131 415
Insurance liabilities	103 462	103 068
Investment contracts with DPF	21 761	19 988
Investment contracts and PH deposits	2 615	2 679
Discretionary participation liabilities	7 285	5 680
Borrowings	6 359	6 313
	= 400	A 077
Shareholders' equity	7 490	6 277
Total liabilities and equity	173 772	6 277 164 736
·		
Total liabilities and equity	173 772	164 736
Total liabilities and equity Core capital	173 772 17 064	164 736 13 740
Total liabilities and equity Core capital Total equity	173 772 17 064 7 753	164 736 13 740 6 490

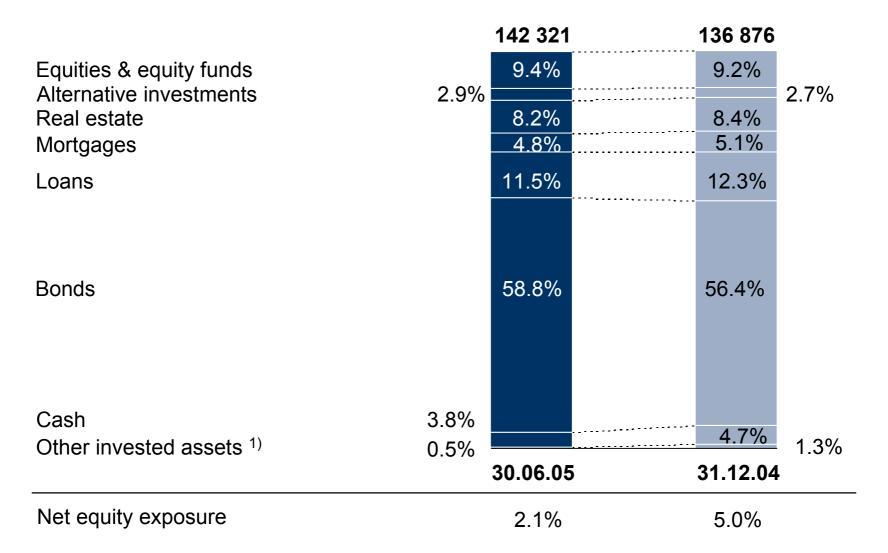
Shareholders' equity up 19%



447 7 4 9 0 10 766 1 209 -14 19.2% 6 281 31.12.2004 1) 30.06.2005 Change in Change in Net result, Share premium unrealised FX translation shareholders 2) and treasury differences gains/ shares losses and other

Asset allocation insurance portfolio





Investment return on insurance portfolio

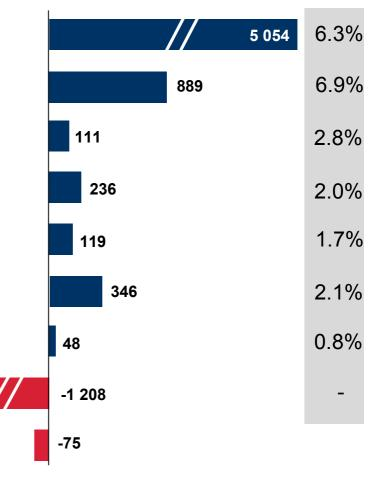


CHF million (IFRS basis); Not annualised

Direct return of 1.9%

Bonds	1 578	2.0%
Equities	98	0.8%
Alternative investments	40	1.0%
Real estate	343	3.0%
Mortgages	123	1.8%
Loans	347	2.1%
Cash	48	0.8%
Derivatives & other Expenses	37	3.0%

Total return of 3.9%



Embedded value highlights



CHF million (statutory basis)

	30.6.2005	31.12.2004	Change
Embedded value Switzerland	3 462	3 601	-3.9%
Embedded value Europe	2 934	2 819	+4.1%
ANAV of Swiss Life Holding ^{1) 2)}	1 981	1 516	
Embedded value Swiss Life Group	8 377	7 936	+5.6%
of which ANAV	5 762	4 909	
PVFP	4 210	4 507	
Cost of capital	-1 595	-1 480	
Embedded value per share 3)	248	235	

1) Equity of Swiss Life Holding less book value of Rentenanstalt/Swiss Life; including overhead

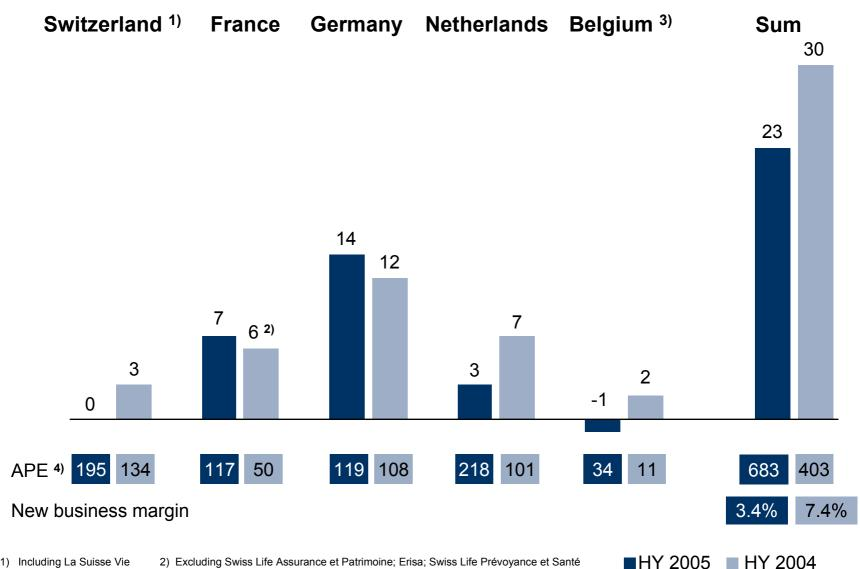
2) Including Banca del Gottardo at book value of CHF 1 340 million

3) Based on 33 775 818 shares

Value of new business



CHF million (statutory basis)



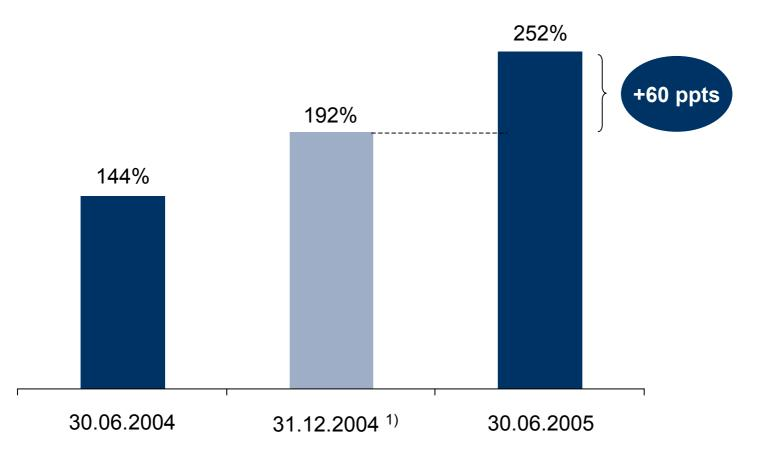
1) Including La Suisse Vie 3) Without Luxembourg

2) Excluding Swiss Life Assurance et Patrimoine; Erisa; Swiss Life Prévoyance et Santé

4) Annual premium equivalent

Group solvency substantially increased





Agenda



1. Overview

Rolf Dörig

2. Financial results

Bruno Pfister

3. Outlook

Rolf Dörig

Results improving consistently



- Net result of CHF 463 million (+29%)
- Growth and efficiency achievements encouraging
- Financial strength further improved

Our ambition: Pensions leadership

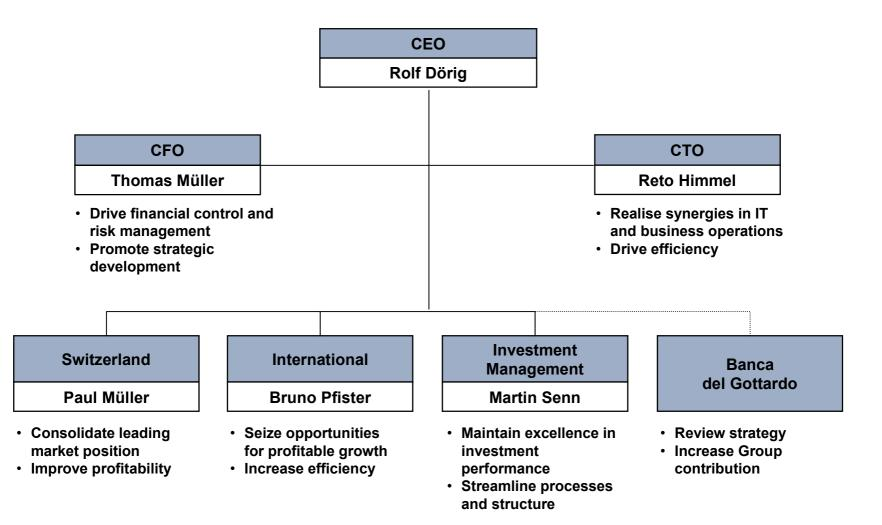


Crowth	Focus on "pensions" related value proposition	to answer and satisfy clients' growing pension needs
Growth	Develop own and third-party channels	to reduce single channel dependency
Efficiency	Increase basic insurance profitability substantially…	to become less dependent on financial result
Efficiency	Reduce complexity at all stages of the value chain	to improve process efficiency and lower costs
Loodorobio	Enhance entrepreneurial responsibility and steering	to allow flexible and close- to-market decision making
Leadership	Develop integrated human capital portfolio	to anchor our leadership culture

Management structure aligned to strategic priorities

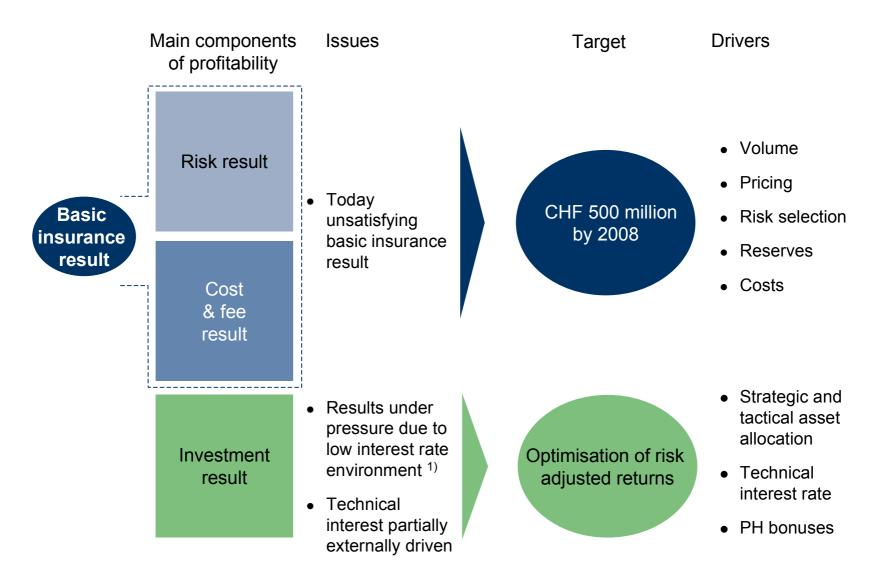


As of 1 January 2006



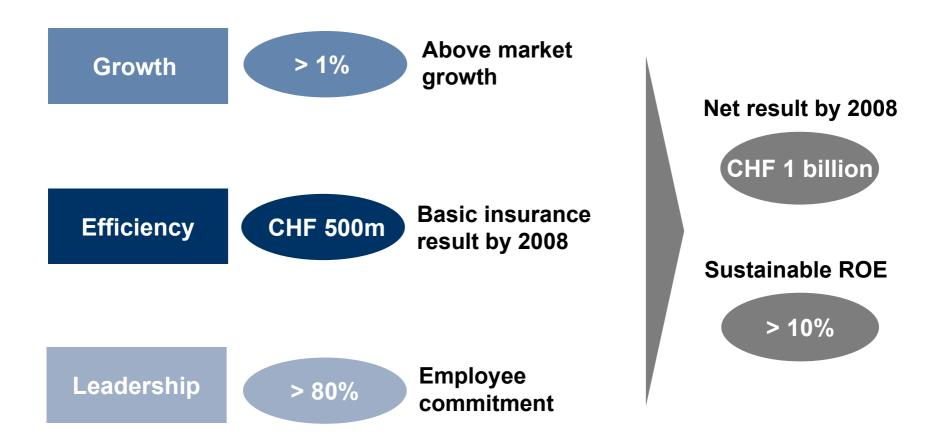
Basic insurance result best reflects operational performance





Ambitious goals









Supplementary information

Supplementary information



1. Profit and loss

- 2. Balance sheet
- 3. Embedded value
- 4. Swiss business
- 5. Banca del Gottardo
- 6. Contact details

Net result from insurance operations



	HY 2005	HY 2004
Net result from insurance operations	427	488
Restructuring cost «La Suisse»	+ 60	
PH participation France ¹⁾	+31	
Result UK		-75
Goodwill amortisation		+18
Net result from insurance operations (adjusted)	518	431
		+ 87

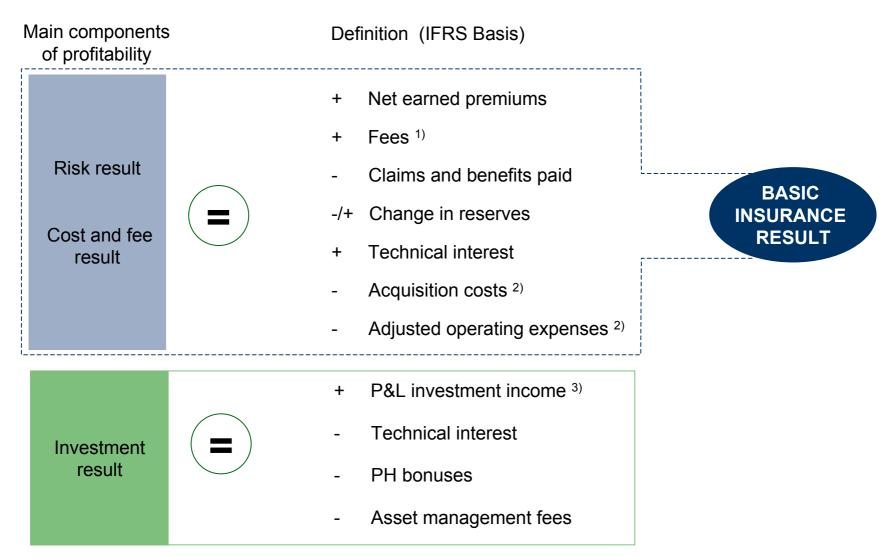
Non-Life key figures



	HY 2005	HY 2004	Change
Net earned premiums	472	479	-1.5%
Net claims & claims settlement costs	-310	-330	-6.1%
Operating expenses	-181	-184	-1.6%
Combined ratio net	104.0%	107.3%	-3.3ppt

Basic insurance result: Definitions





- 1) E.g. from unit linked, distribution of third party products
- 2) Including cost normalisation e.g. DAC, restructuring costs
- 3) Including costs

Forex and interest rates



Foreign currency exchange rates

	30.06.05	31.12.04	30.06.04	1.130.06.05	1.130.06.04
EUR	1.547	1.543	1.524	1.547	1.553
GBP	2.313	2.182	2.272	2.255	2.307
USD	1.280	1.131	1.253	1.204	1.266

Interest rates ¹⁾

	30.06.05	31.12.04	30.06.04
CHF	1.961	2.314	2.878
EUR	3.127	3.682	4.319
USD	3.913	4.218	4.581
GBP	4.173	4.537	5.099

Supplementary information



1. Profit and loss

2. Balance sheet

- 3. Embedded value
- 4. Swiss business
- 5. Banca del Gottardo
- 6. Contact details

Duration of bond portfolio



Group¹⁾ effective duration

	30.6.2005	31.12.2004	30.6.2004
CHF	8.9	8.4	7.9
EUR	10.0	9.1	8.1
GBP	10.1	6.3	6.5
USD	12.1	9.5	9.1
Average	9.8	8.9	8.0

1) Including SL Zurich, SL Germany, SLAR (France), SL Netherlands, La Suisse Vie, SL Belgium

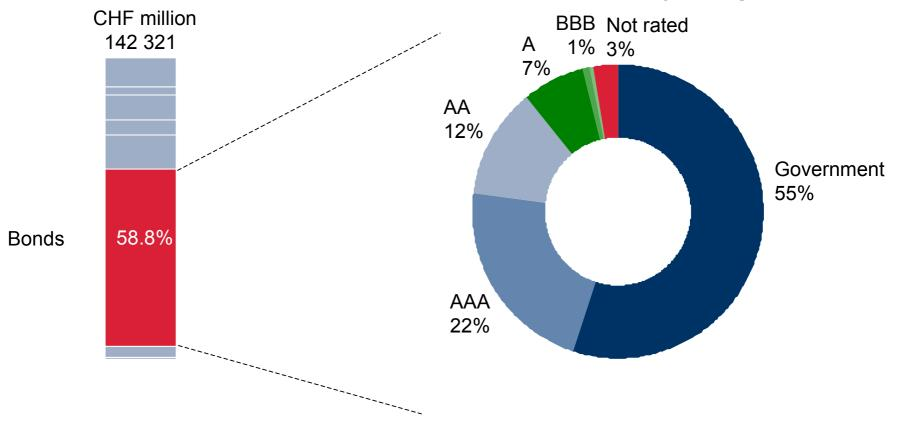
Bond portfolio: Ratings

Insurance portfolio (IFRS basis)



Investments: CHF 83.7 billion (2004: CHF 77.1 billion)

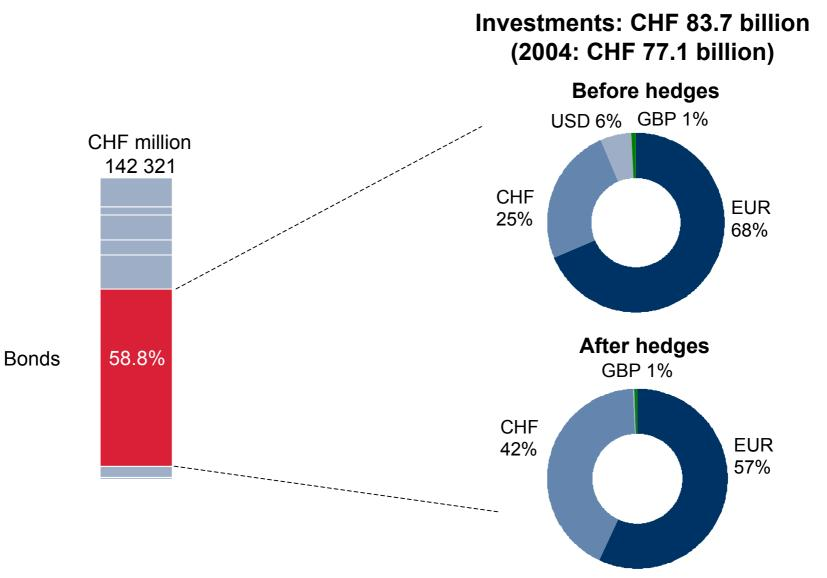
Breakdown by rating



Bond portfolio: Currency exposure



Insurance portfolio (IFRS basis)

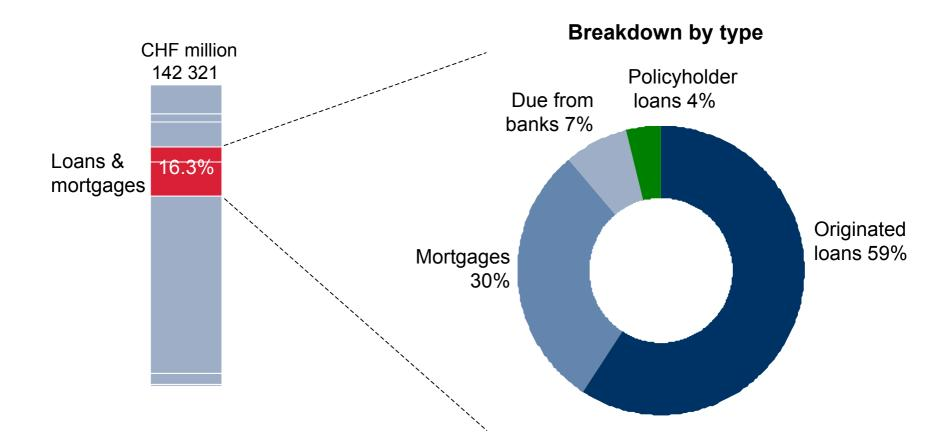


Loan and mortgage portfolio



Insurance portfolio (IFRS basis)

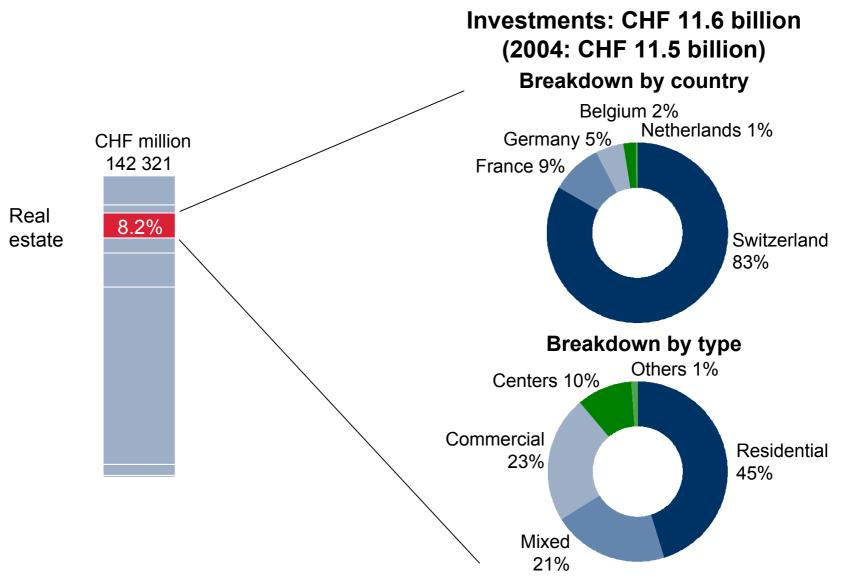
Investments: CHF 23.2 billion (2004: CHF 23.8 billion)



Real estate portfolio



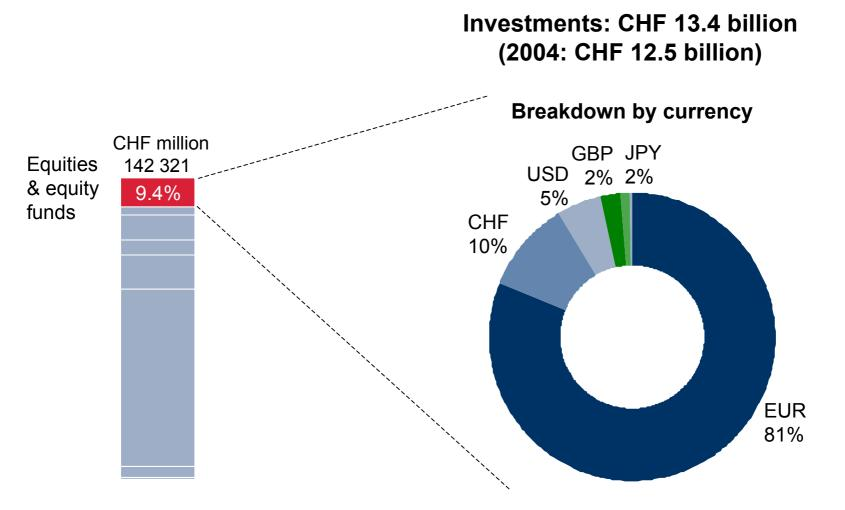




Equity portfolio: Currency exposure

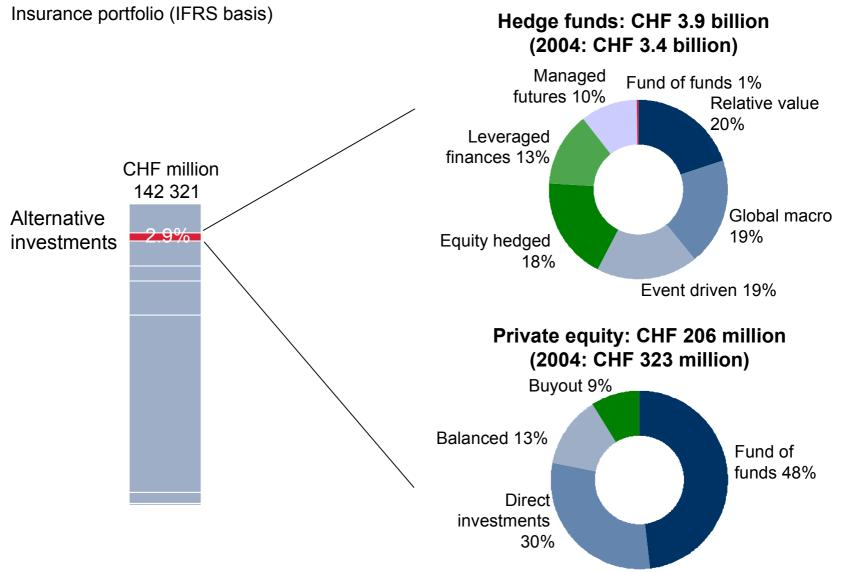


Insurance portfolio (IFRS basis)



Alternative investment portfolio



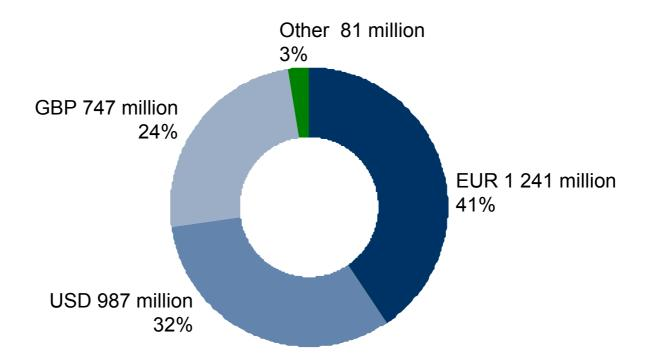


Private equity open commitments: CHF 73 million 41

Currency exposure



Insurance portfolio (economic view)



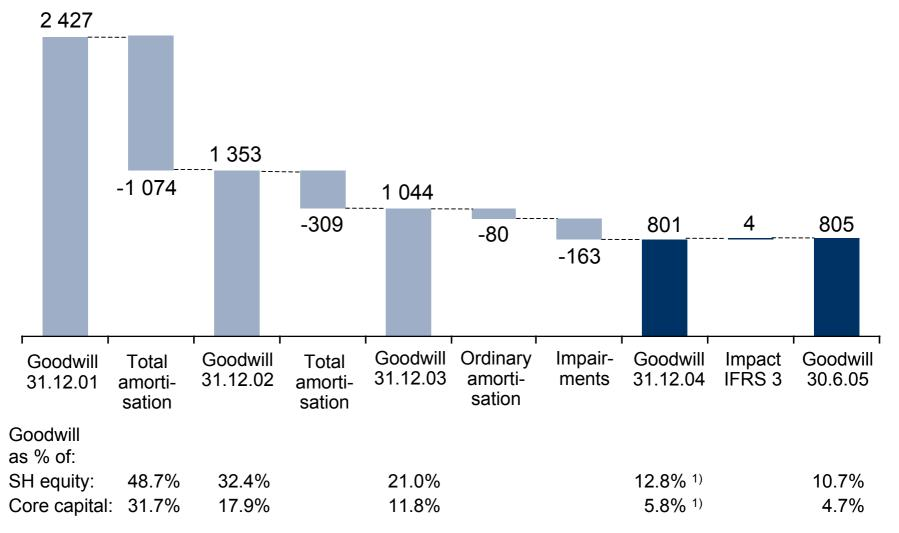
Net: 2.1% of total insurance portfolio assets

Gross currency exposure Hedged currency exposure Net currency exposure CHF 25 434 million CHF 22 378 million CHF 3 056 million

Goodwill development



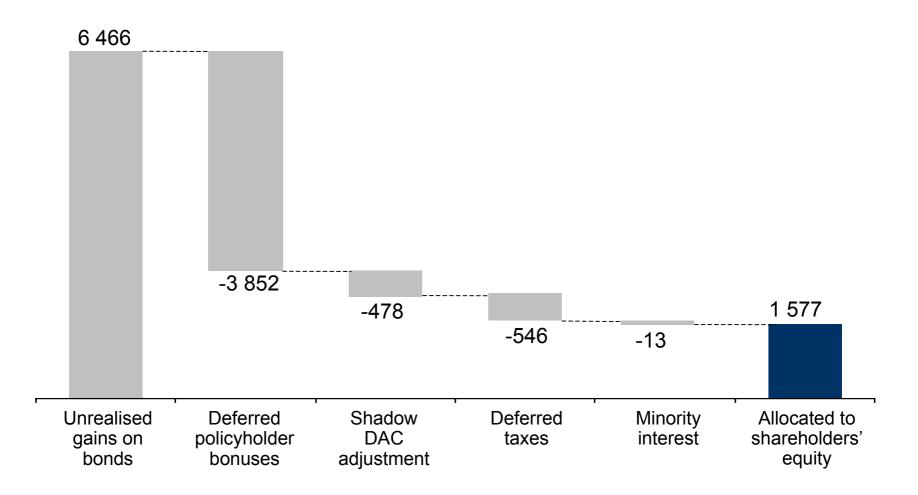
CHF million (IFRS basis)



Allocation of unrealised gains on bonds



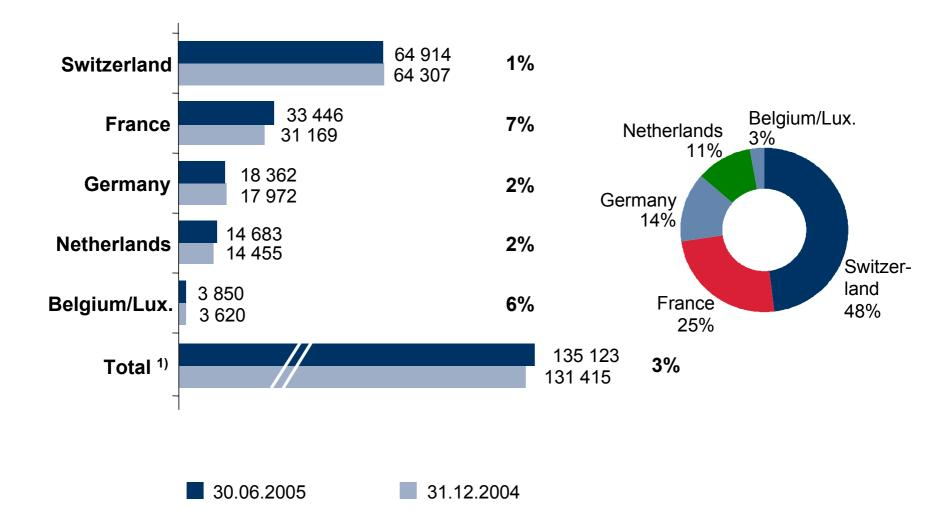
CHF million (IFRS basis)



Insurance reserves by country



CHF million (IFRS basis)



Average technical interest rate of 3.10%



CHF / EUR / USD / GBP million (statutory basis)

	CHF	EUR	USD	GBP
Total reserves	61 203	31 073	507	9
Mean technical interest rate	2.81%	3.48%	4.11%	3.58%

Overall: 3.10% (-4 bps)

Statutory solvency improved to 295%

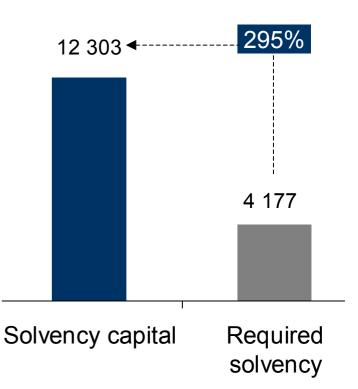


CHF million (statutory basis)

Solvency capital

Rentenanstalt stat.equity capital	2 441
Intangibles	-72
Hybrid capital	1 300
Fund for future appropriation	652
Additional Zillmerisation	380
Unrealised capital gains	7 084
Unattributed surplus	518
Solvency capital	12 303

Statutory solvency



Supplementary information



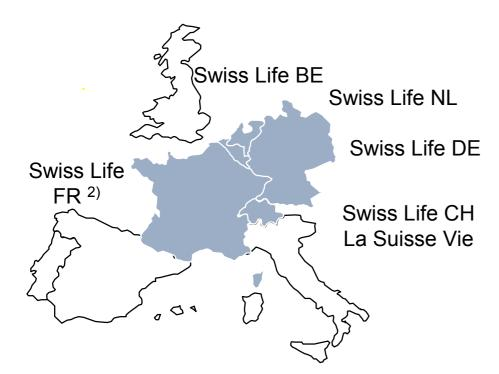
- 1. Profit and loss
- 2. Balance sheet

3. Embedded value

- 4. Swiss business
- 5. Banca del Gottardo
- 6. Contact details

Implementation of embedded value at Swiss Life





- ANAV and PVFP have been calculated for more than 95% of the mathematical reserves
- For other life insurance entities only the NAV has been included
- The banking ¹⁾ and non-life insurance businesses have also been included at book value
- Deloitte has reviewed the embedded value calculations

2) Swiss Life France consists of: Swiss Life Assurance Retraite, Swiss Life Assurances et Patrimoine, Swiss Life Prévoyance et Santé, Erisa

Key assumptions for embedded value calculation



	30. CH	06.2005 EU	31.12 CH	2.2004 EU
Risk discount rate	7.0%	8.0%	7.0%	8.0%
Equity return	6.5%	7.5%	5.0%	6.0%
Bond return	2.0%	3.4%	2.5%	3.9%
Real estate return	4.0%	5.3%	4.2%	5.8%
Hedge fund return	6.5%	7.5%	5.0%	6.0%
Weighted new money rate	3.0%	3.7%	3.1%	4.0%
10-vear governme	ent bond:	30.06.2005	31.1	2.2004

10-year government bond:	30.06.2005	31.12.2004
Switzerland (CHF)	2.0%	2.3%
Europe (EUR)	3.2%	3.7%

- Weighted new money return based on asset allocation
- Weighted returns are lower due to reduced assumed future investment returns
- Long-term bond return from 2010 onwards CH 2.6% EU 3.9%
- Long-term weighted new money rate from 2010 onwards CH 3.6% EU 4.2%
- No uplift for foreign currency bonds assumed

Asset allocation assumptions by region



	30.06.2005		31.12.2004	
	СН	EU	СН	EU
Cash and cash equivalents	3%	1%	3%	2%
Bonds and loans	58%	83%	58%	82%
Mortgages	9%	3%	9%	3%
Real estate	13%	5%	13%	5%
Equities	7%	6%	7%	6%
Participations	3%	0%	3%	1%
Alternative investments	7%	2%	7%	1%

Embedded value: Analysis of change



CHF million (statutory basis)

Swiss Life Group 31.12.2004	7 936	
Unwind	+280	
Actual investment return	+371	
Future investment return	-81	ļ
Persistency	-62	ļ
Reserve strengthening	-42	ļ
Value of new business	+23	ļ
Various	-48	ļ.
Swiss Life Group 30.06.2005	// 8 377	

Sensitivities of embedded value



CHF million (statutory basis)

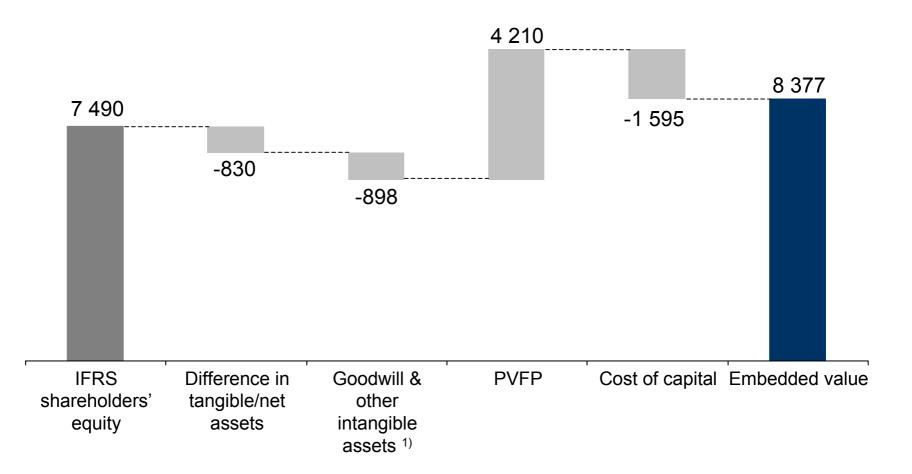
	Switzerland	Europe	Total
EV 30.06.2005 (base case)	3 462	2 934	8 377 ¹⁾
Δ Risk discount rate -50 bps	159	96	255
Δ Investment returns +50 bps	322	307	629
Δ Investment returns -50 bps	-636	-318	-954
Δ Bond returns +50 bps	103	153	256
Δ Bond returns -50 bps	-124	-163	-287
Δ Property values -10%	-542	-24	-566
Δ Investment margin -10 bps	-386	-94	-480
Δ Cost of capital at 150% ²⁾	-511	-252	-763

2) Currently 100% cost of capital

IAS equity to embedded value bridge



CHF million (statutory basis)



Supplementary information



- 1. Profit and loss
- 2. Balance sheet
- 3. Embedded value
- 4. Swiss business
- 5. Banca del Gottardo
- 6. Contact details

Insurance premiums Switzerland excl. one-offs



CHF million (IFRS basis)

	HY 2005	HY 2004	Change
Total GWP incl. PH deposits ¹⁾	5 610	5 792	-3.2%
Single premiums	2 064	2 257 ²⁾	-8.5%
Periodic premiums	2 966	3 165	-6.3%
Investment contract prem. & policy fees	291	80	n.m.
Non-Life premiums	289	290	-0.4%
Group life	4 363	4 642	-6.0%
Single premiums	1 673	1 969 ²⁾	-15.0%
Periodic premiums	2 456	2 660	-7.7%
Investment contract prem. & policy fees	234	14	n.m.
Individual life	917	808	+13.5%
Single premiums	391	288	+35.7%
Periodic premiums	510	505	+0.9%
Investment contract prem. & policy fees	17	15	+11.9%

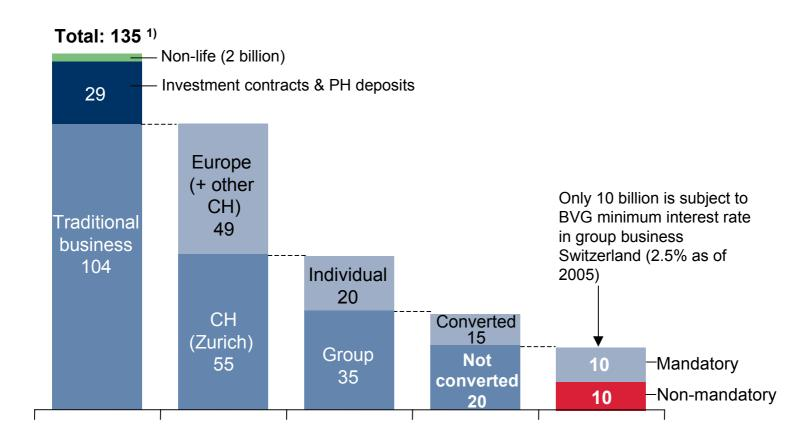
1) Including reinsurance assumed in half-year 2005 CHF 41 million and half-year 2004 CHF 52 million

2) Excluding CHF 525 million of one-off impact of BVG contingency fund at «La Suisse»

Breakdown of technical reserves



CHF million (IFRS basis); 30.06.2005



Supplementary information



- 1. Profit and loss
- 2. Balance sheet
- 3. Embedded value
- 4. Swiss business

5. Banca del Gottardo

6. Contact details

Banca del Gottardo: Overview of key financials



CHF million (statutory basis)

	HY 2005	HY 2004	Change
Results from interest activities	71	74	-4.1%
Results from commission and service act.	126	129	-2.3%
Results from trading operations	37	33	+12.1%
Other	3	4	-25.0%
Net revenues	237	240	-1.3%
Personnel expenses	-96	-95	+1.1%
Other operating expenses	-60	-57	+5.3%
Total operating expenses	-156	-152	+2.6%
Gross profit	81	88	-8.0%
Depreciation, adj. provisions and losses	-24	-28	-14.3%
Extraordinary result	1	1	0.0%
Taxes	-14	-17	-17.6%
Net profit	44	44	0.0%

Banca del Gottardo: Key ratios



CHF million (statutory basis)

	30.6.2005	31.12.2004	Change
Return on equity	8.9%	7.4%	+1.5 ppts
Cost/income ratio	65.7%	68.7%	-3.0 ppts
BIS ratio (Tier 1)	11.7%	13.2%	-1.5 ppts
BIS ratio (Tier 2)	12.4%	13.9%	-1.5 ppts
Assets under management	37 112	34 414	+7.8%
Assets under control ¹⁾	54 826	41 057	+33.5%
Risk-weighted assets	7 666	6 786	13.0%
Shareholders' equity	988	1 003 ²⁾	-1.5%
Excess capital ³⁾	334	402	-16.9%
FTEs	1 208	1 193	+1.3%

1) Of which assets under custody in half-year 2005 of CHF 17.7 billion and in 2004 of CHF 6.6 billion; In half year 2005 net transfer of CHF 11.1 billion custody assets by Swiss Life

2) Before dividend distribution

3) Capital in excess according to Swiss Federal law on banks

Cautionary statement regarding forward-looking information



This presentation is made by Swiss Life and may not be copied, altered, offered, sold or otherwise distributed to any other person by any recipient without the consent of Swiss Life. Although all reasonable effort has been made to ensure the facts stated herein are accurate and that the opinions contained herein are fair and reasonable, this document is selective in nature and is intended to provide an introduction to, and overview of, the business of Swiss Life. Where any information and statistics are quoted from any external source, such information or statistics should not be interpreted as having been adopted or endorsed by Swiss Life as being accurate. Neither Swiss Life nor any of its directors, officers, employees and advisors nor any other person shall have any liability whatsoever for loss howsoever arising, directly or indirectly, from any use of this information. The facts and information contained herein are as up to date as is reasonably possible and may be subject to revision in the future. Neither Swiss Life nor any of its directors, officers, employees or advisors nor any other person makes any representation or warranty, express or implied, as to the accuracy or completeness of the information contained in this presentation. Neither Swiss Life nor any of its directors, officers, employees and advisors nor any other person shall have any liability whatsoever for loss howsoever arising, directly or indirectly, from any use of this presentation. This presentation may contain projections or other forward-looking statements related to Swiss Life that involve risks and uncertainties. Readers are cautioned that these statements are only projections and may differ materially from actual future results or events. All forwardlooking statements are based on information available to Swiss Life on the date of its posting and Swiss Life assumes no obligation to update such statements unless otherwise required by applicable law. This presentation does not constitute an offer or invitation to subscribe for, or purchase, any shares of Swiss Life.

Supplementary information



- 1. Profit and loss
- 2. Balance sheet
- 3. Embedded value
- 4. Swiss business
- 5. Banca del Gottardo

6. Contact details



Iris Welten Head Investor Relations
 Tel.
 +41 (43) 284 67 67

 E-mail:
 iris.welten@swisslife.ch

Fabrizio Croce Deputy Head Investor Relations
 Tel.
 +41 (43) 284 49 19

 E-mail:
 fabrizio.croce@swisslife.ch

Visit our website for up-to-date information www.swisslife.com

